

Aero H 410 \$\times\$ × 1800 \$\lefta\$ YL colour: Blueberry

3-axis thermostatic valve set, left, chrome Pipe-masking set, chrome



TERMA | www.termaheat.com 20191224 cibto page 2 of 9

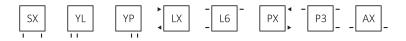




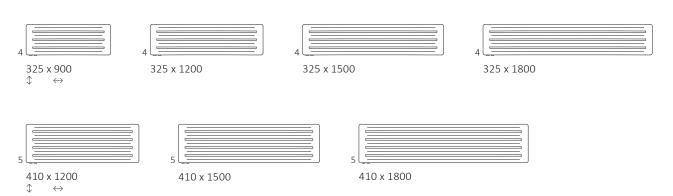


Design: Jacek Ryń

Standard connection:



Available sizes:



Specification:

Working pressure: 700 kPa	Maximum operating temperature: 95°C

A ↓ [mm]	B ↔ [mm]	C1 [mm]	C2 [mm]	75 65 20°c [W]	55 45 20°c [W]	D [mm]	E [mm]	F [mm]	[dm³]		Product code Configuration code p. 8
325	900	50	830	290	160	830	170	77,5	3,25	8,97	WGARH032090
325	1200	50	1130	388	214	1130	170	77,5	4,57	11,88	WGARH032120
325	1500	50	1430	485	267	1430	170	77,5	5,90	14,79	WGARH032150
325	1800	50	1730	582	320	1730	170	77,5	7,22	17,70	WGARH032180
410	1200	50	1130	480	265	1130	255	77,5	5,72	14,87	WGARH041120
410	1500	50	1430	600	330	1430	255	77,5	7,37	18,51	WGARH041150
410	1800	50	1730	720	396	1730	255	77,5	9,03	22,15	WGARH041180

TERMA | www.termaheat.com 20191224 cibto page 3 of 9

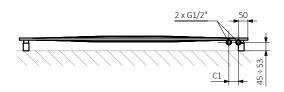


colour included in the price

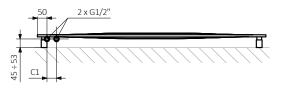


Technical drawing:

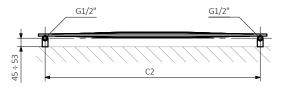
ΥP

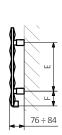



YL



SX

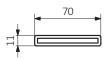






 $A-Height \quad B-Width \quad C1-C5-Distance \ between \ pipe \ centres \quad D-Horizontal \ distance \ between \ mounting \ bracket \ centres \\ E-Vertical \ distance \ between \ mounting \ brackets \quad F-Distance \ between \ a \ mounting \ bracket \ and \ the \ bottom \ of \ the \ radiator$

Pipe:

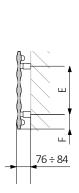


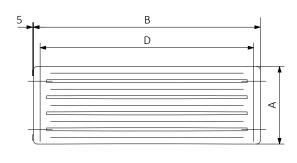


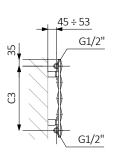


Technical drawing:

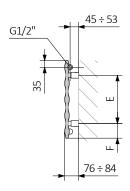
LX

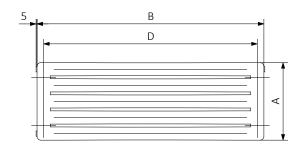


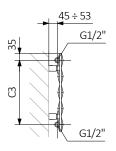




L6

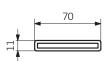






 $A-Height \quad B-Width \quad C1-C5-Distance \ between \ pipe \ centres \quad D-Horizontal \ distance \ between \ mounting \ bracket \ centres \\ E-Vertical \ distance \ between \ mounting \ brackets \quad F-Distance \ between \ a \ mounting \ bracket \ and \ the \ bottom \ of \ the \ radiator$

Pipe:



TERMA | www.termaheat.com 20191224 cibto page 5 of 9

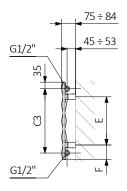


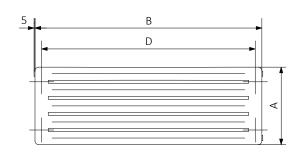


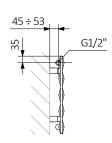


Technical drawing:

Р3

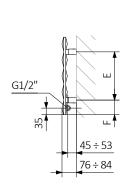





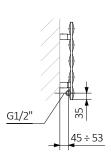


AX










 $A-Height \quad B-Width \quad C1-C5-Distance \ between \ pipe \ centres \quad D-Horizontal \ distance \ between \ mounting \ bracket \ centres \\ E-Vertical \ distance \ between \ mounting \ brackets \quad F-Distance \ between \ a \ mounting \ bracket \ and \ the \ bottom \ of \ the \ radiator$

Pipe:

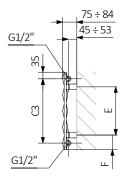







Technical drawing:

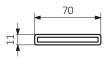
PX





 $A-Height \quad B-Width \quad C1-C5-Distance \ between \ pipe \ centres \quad D-Horizontal \ distance \ between \ mounting \ bracket \ centres \\ E-Vertical \ distance \ between \ mounting \ brackets \quad F-Distance \ between \ a \ mounting \ bracket \ and \ the \ bottom \ of \ the \ radiator$

Pipe:







In the table with technical data, the last column lists product codes. When placing an order, please remember to quote the product code followed by the configuration code as shown in the diagram below:

The construction of a water and dual fuel radiator product and configuration code

WGARH032090

K916SX

PRODUCT CODE (located in the table for the product)

CONFIGURATION CODE (supplemented by hand)

Example Configuration



Epoxy primer

E – Code of epoxy primer is an extra processes.

WGARH032090 K916SX E Extraprocesses or additions code

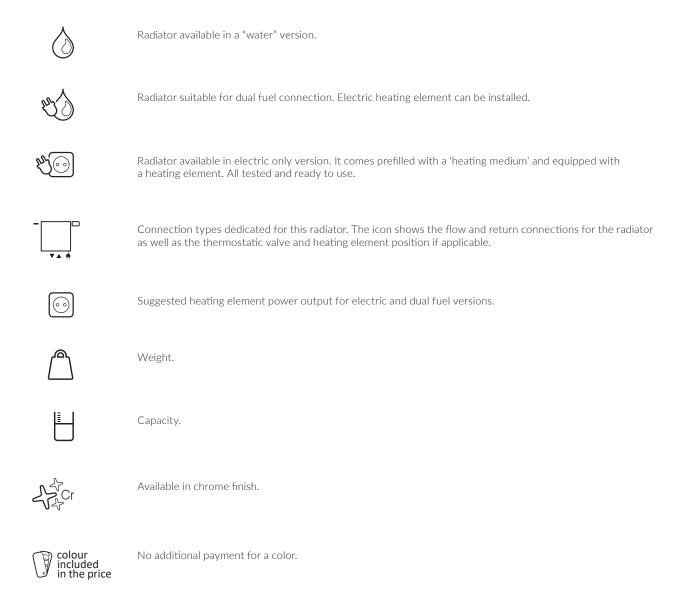
TERMA | www.termaheat.com 20191224 cibto page 8 of 9







Legend



TERMA | www.termaheat.com 20191224 cibto page 9 of 9